

## InJet® 388 CRD **CUSTOMLINE**













## APPLICATION

- STENCIL, MISPRINT, SQUEEGEE SOLDER PASTES
- PUMPRINT
- COMFORMAL COATING

## REMOVING

- SMT ADHESIVES
- COATING



### **GENERAL INFORMATION**

## **CUSTOMLINE**CLEANING SYSTEM

The **Customline section** is meant for customers who have specific requirements.

Together we will configure the cleaning system to achieve the highest efficiency and quality of cleaning according to your wishes and expectations.

# DEVELOPED AND INTENDENT FOR RECOMMENDED

#### APPLICATION

- STENCIL, MISPRINT, SQUEEGEE
- PUMPRINT
- COMFORMAL COATING

#### REMOVING

- SOLDER PASTES
- SMT ADHESIVES
- COATING

## CLEANING TECHNOLOGY

The InJet® 388 series cleaning systems represent unique **vertical Spray-In-Air technology developed** and manufactured by DCT.

The vertically installed Spray-In-Air device minimizes the shadowing eff ect commonly seen in horizontal cleaners, and maximizes the efficiency of the cleaning process as the cleaning fl uid is sprayed directly onto the cleaned component.

## CHAMBERS & PROCESSES

1 PROCESS CHAMBER

**3 PROCESSES - CLEANING, RINSING, DRYING** 

## PROCESS CONTROL

- Real-time cleaning fluid pressure monitoring
- Control system of fluids limit pressures
- Liquid and filter replacement notification cycle counting
- Minimum level warning cleaning and rinsing fluid
- Conductivity measurement rinse









## **1 PROCESS CHAMBER**



## **3 PROCESSES**



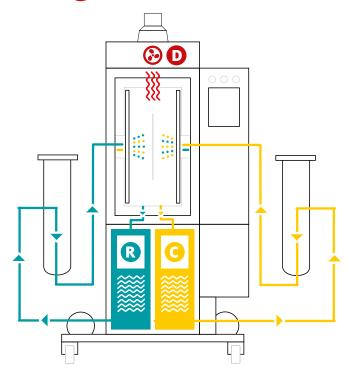
**CLEANING** 



RINSING



**DRYING** 





### **CLEANING PARAMETRES**

Cleaning Application	Suitability	Recommended processes temperature		Total usual process time	Capacity per 8 hours
Stencil, misprint, squeegee	*	20 - 40°C	68 – 104 °F	18 min.	27 ***
PumPrint	*	40 – 55°C	104 – 131 °F	18 min.	27 ***
Conformal coating	*	40 – 55°C	104 – 131 °F	60 min.	192 * / 16 **

LEGEND: ★ HIGHLY RECOMMENDED ★ RECOMMENDED ★ APPLICABLE

- \* PCBA eurocards / per 8 hours (calculated for dimension of  $100 \times 160 \text{ mm}$  /  $3.94 \times 6.3 \text{ in}$ )
- \*\* Parts in soldering coating palette / per 8 hours (320 x 500 x 50 mm / 12,6 x 19,7 x 1,97 in)
- \* \* \* Stencils, pumpprints larger than 736 x 736 mm / 29 x 29 in



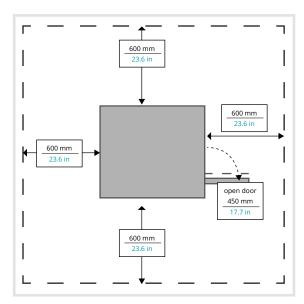
## **TECHNICAL PARAMETERS**

	metric units	imperial units
Dimensions (w x l x h)	1200 x 1390 x 2400 mm	47,2 x 54,7 x 94,5 in
Weight	450 kg	992 lbs
Ø energy consumption per cycle	2,5 kWh	2.5 kWh
Cleaning and rinsing fluid consumption per cycle	0,05 - 0,3	0.01 – 0.08 gal
Compressed air consumption per cycle	900 l / cycle	237.75 gal / cycle
Max. dimensions of the cleaned parts	190 x 800 x 760 mm	7.48 x 31,5 x 29,92 in
Exchangeable mechanical filter of cleaning and rinsing fluid	5 – 200 µm	5 – 200 µm
Operating pressures	cleaning: 1,5 – 2,8 Bar, rinsing: 0,3 – 1,5 Bar	cleaning: 21.75 – 40.6 PSI rinsing: 4.35 – 21.5 PSI
Cleaning fluid flow rate	200 I / min	52.8 gal / min
Temperature range setting of the cleaning and rinsing fluid	From ambient temperature to 60°C	From ambient temperature to 140°F
Conductivity range settings of the rinsing fluid in the tanks	0-2000 μS/cm	0 – 2000 μS/cm
Temperature range setting of the drying	From ambient temperature to 80°C	From ambient temperature to 176°F
Noise level	< 70 dB	< 70 dB
Cleaning system control	PLC + 8,4" touchscreen	PLC + 8.4" touchscreen
Volume of the storage tanks	60 l	15,8 gal

#### **DIMENSIONS**



#### MINIMUM SERVICE SPACE AROUND THE MACHINE

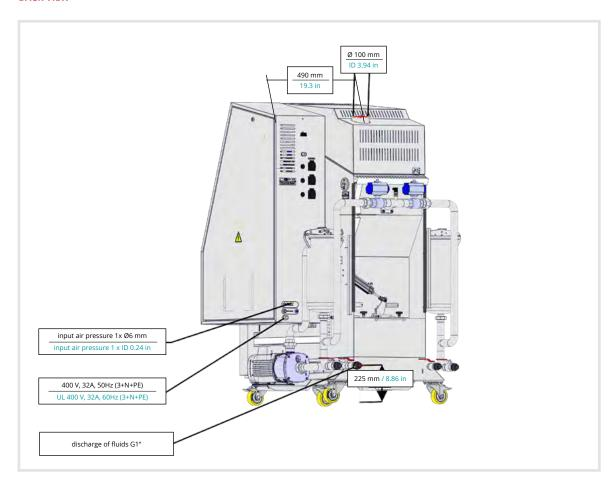




## **INSTALLATION REQUIREMENTS**

	metric units	imperial units
Power supply	400V, 32A, 50Hz (3+N+PE)	UL 400V, 32A, 60Hz* (3+N+PE)
Pmax	12 kW	12 kW
Compressed air connection	Pipe Ø 6 mm - 5 m	Pipe ID 0.24 in - 196,9 in
Recommended working pressure	4,5 – 6 Bar	65.5 – 87 PSI
Compressed air quality	3. Class **	3. Class **
Exhaust pipe diameter	Ø 100 mm	ID 3.94 in
Exhaust pipe capacity	380 m³/h	13400 ft³/h
Minimum liquid for first run	2 x 50 l	2 x 13.2 gal
Service space required around the device	600 mm	23.6 in

#### **BACK VIEW**



<sup>\*</sup> When using frequency convertor \*\* According to the norm ISO 8573-1

## **STANDARD EQUIPMENT**



## **MECHANICAL EQUIPMENT**

Filtration of mechanical particles

Rotation - 2 arms - powered by fluid flow

Chimney flap - automatic

Draft diverter with drip plate - 100 mm

Pressurized air coupling for external pump connection

Castor wheels with brakes - BLICKLE

Door lock - automatic

Manual air-bleeding for pumps

Mechanical filter lock

Glass level gauge in stainless steel housing

Spare parts (base kit)



### **ELECTRO EQUIPMENT**

PLC controller + 8,4" touchscreen display - IDEC

Heating system - cleaning fluid, rinsing fluid

Drying system - hot air

Emergency stop button  $\,$  -  $\,$  EATON  $\,$ 

ESD earthing point - for operator



## **SOFTWARE EQUIPMENT**

Language version - Czech + English

Five programs with individually settable parameter

Three-level logging rights - operator, maintenance, engineer

Minimum level warning - cleaning and rinsing fluid

Liquid and filter replacement notification - cycle counting

Control system of fluids limit pressures

Real-time cleaning fluid pressure monitoring

## **MANDATORY EQUIPMENT**



Status light main + acoustic signalization - IDEC

Conductivity measurement - rinse 0-2000  $\mu\text{S}$  - blocking optional

## **OPTIONAL EQUIPMENT**



#### **HARDWARE EQUIPMENT**

Air Knife - swinging

Common fluids draining- manual control

Automatic cleaning agent refilling (without pump-ready mix)

Automatic cleaning agent refilling - concentrate

Automatic cleaning agent discharging (without pump)

Automatic rinsing water refilling (without pump

Automatic rinsing water discharging (without pump)

Integrated pump for automatic discharge

External portable pump

Integrated pump for manual discharge

Drip tray - fitted

Stainless steel drip tray - ESD floor protection

Consumption savings - Residue air-isolation

Filtration sandwich - external

Drain valve with lock

Squeegee for reservoir tank maintenance



## **ELECTRO EQUIPMENT**

Upgrade to 2-arm driven rotation

Upgrade to 3-arm driven rotation

Control of external exhaust ventilator - instalation at customer

Electronic control - drying spirals functionality

Electronically continuous level measurement - cleaning

Electronically continuous level measurement - rinse

Frequency convertor

Transformer with/without UL



### **SOFTWARE EQUIPMENT**

Fluid heating timer - cleaning

Modification of cleaning system for 3rd class flammable liquid

Language mutation (CZE, ENG, GER, POL, CHI, RUS, ITA, SPA, MAY, HUN)

## **OPTIONAL EQUIPMENT**



#### TRACEABILITY

Traceability OFF line

Traceability ON line



## **FRAMES EQUIPMENT**

Frames for PCBAs

Frames for frameless stencils

Frames for frame stencils

Frames for VectorGuard stencils

Frames for squeegees

Frames - reduction for stencils

Frames combined



## TROLLEYS, STANDS, HOLDERS EQUIPMENT

Mechanical table holder for a mechanical carrier frames

Mechanical manipulation trolley of PCBA holders - 10 positions

Mechanical manipulation trolley of PCBA holders - 8 positions



#### **EXTERNAL TANKS AND ACCESSORIES**

Tank - 200l - rinse fluid

Conductivity measurement

Tank - 2001 - cleaning fluid (readymix)

Tank - 200I - cleaning fluid (concentrate)

Air-based fluid mixing

Heating the fluids in the tanker (200 L)

Tank - 2001 - cleaning fluid (concentrate) + dosing pump

1000l IBC tank

Monitoring the level in discharge external tank - IBC 1000 I

Monitoring the level in external tank for DI water  $\,$  - IBC 1000 I

Water pump with pressure tank



For more information, a list of options and a selection of suitable equipment, please contact a DCT specialist in your country or the manufacturer directly.



All of the InJet®, AirJet® and Sonix® cleaning systems developed by DCT are characterised by the highest quality on the market, high reliability, ease of use, simple maintenance, an extremely long lifespan, and the longest warranty on the cleaning system market.

These afore-mentioned benefits are achieved by the **precise manual production** of the cleaning systems in the Czech Republic, and thanks to the superior quality of the used materials and components.

Cleaning systems boast a **unique all-stainless-steel construction**, which is welded manually from AISI 304 and AISI 316 stainless steel and then chemically passivated.

The cleaning systems are designed and manufactured with a focus on **ease of use** by operators, **simple maintenance**, and **smart process parameter setting**. They are equipped with industrial PLC IDEC, a well arranged colour touch display with 3-level access (operator, maintenance, engineer), and with 3 or 5 adjustable cleaning programmes as standard.

The device **automatically and permanently checks** all **processes**, **operating fluid levels** and **process temperatures**, and also gives timely notification of the need to replace individual consumables or fluids.

**Monitoring of the cleaning process history,** whether offline or online, is ensured by an optional traceability function.

A wide range of **standard hardware** and **software equipment** is available for every cleaning system. However, DCT also excels by its **flexibility when resolving non-standard** cleaning systems and their accessories.

Our cleaning systems, together with our cleaning fluids and local application and technical support, bring you a long-term reliable, powerful and stable cleaning process, even under the most demanding continuous operation conditions.

With all its cleaning systems, DCT offers a **wide range of hardware and software equipment**, special frames with hitches for the parts you want to clean, and countless variants in addition to the basic process monitoring options which use traceability.



For more information, a list of options and a selection of suitable equipment, please contact a DCT specialist in your country or the manufacturer directly.



## STAINLESS STEEL DESIGN

- Main support frame
- Storage tanks
- Process chambers
- Fluid and air distribution systems
- Spray arms and nozzles
- Mechanical high-capacity filters
- Process chamber door frame and handle
- External shielding
- Active filters for rinsing DI water

Date of issue: **10/2023 Injet®** is a registration trademark of DCT Czech s.r.o.

DCT Czech s.r.o., Tovární 85, 679 21 Černá Hora, Czech republic e-mail: info@dct.cleaning, **www.dct.cleaning**